# MORNING MANTRA

WHAT'S RISING

BULLS

BEARS

WHAT'S FALLING

Daily Derivatives & Market Report AUG 07, 2023

# MARKET COMMENTARY



Indian equity markets extended their winning run for second consecutive day, as investors continued to hunt for fundamentally strong stocks. Markets remained higher till the end of the session. Investors braced for upcoming RBI policy meeting. Monetary Policy Committee's (MPC) meeting is scheduled on August 8-10. There are expectations that the Reserve Bank is likely to continue with the pause on the key interest rate at its upcoming monetary policy review. IT stocks led the up move during the day. As for broader indices, the BSE Mid cap index and Small cap index were also ended in green.

Markets extended their previous session's gains and made positive start of the new week. Traders took support with data from the National Securities Depository (NSDL) showing that foreign portfolio investors (FPIs) have remained net buyers in Indian stock markets for the fifth straight month. FPIs bought Indian stocks worth Rs 7,936 crore, Rs 11,631 crore, Rs 43,838 crore, Rs 47,148 crore, and Rs 46,618 crore in March, April, May, June, and July, respectively. Markets continued to trade in fine-fettle in second half of the trading session as some support came after K V Kamath, chairman of the National Bank for Financing Infrastructure and Development (NaBFID), expressed his confidence in India's potential to achieve the \$5-trillion economy target within 18 months. Traders ignored latest data from Reserve Bank of India (RBI) showing that foreign exchange reserves fell \$3.2 billion to \$603.9 billion in the week ended July 28.

On the global front, European markets were trading lower as investors awaited key inflation figures from across the globe this week to gauge the outlook for interest rates, while shares of German group Siemens Energy reversed course after slumping earlier. Asian markets ended mostly higher ahead of key inflation readings from China and the United States due this week. Back home, with an aim to review the progress of talks on the proposed free trade agreement (FTA), high-level meetings between India and the European Union (EU) will be held this month. The EU officials are coming for the G20 trade ministers meeting this month in Jaipur.

# MARKET SELFIE



# **MARKET SUMMARY**

Domestic Indices	Close	Points	% Change
SENSEX	65953.48	232.23	0.35
NIFTY	19597.30	80.30	0.41
MIDCAP	30331.02	168.36	0.56
SMLCAP	35162.06	91.41	0.26
BSEFMC	18781.33	3.56	0.02
AUTO	35205.21	112.30	0.32
POWER	4239.83	-9.19	-0.22
REALTY	4341.41	27.05	0.63
BSE IT	31109.67	328.51	1.07
BANKEX	50325.76	-102.79	-0.20
OIL GAS	18945.66	36.06	0.19
METAL	21630.17	-20.25	-0.09
INDIA VIX	11.10	0.53	5.01

#### **ADVANCE - DECLINE**

Index	Advance	Decline	Unchanged
NSE	1516	948	46
BSE	2021	1668	198

# MARKET TURNOVER (₹ in Crs)

Segment	Current	Previous	Net %
BSE CASH	9807	5477	79
NSE CASH	72313	79439	(9)
NSE F&O	19638249	19588623	0

## **KEY INDICES RATIOS**

INDEX	P/E	P/B	Dividend Yield
NIFTY	22.83	4.74	1.34
SENSEX	24.04	3.57	1.22

# KEY NUMBERS TRACKER



# FII - DII ACTIVITY IN CASH SEGMENT (₹ in Crs)

FII-DII*	Buy	Sell	Net
DII	7491	6411	1081
FII	11709	13602	(1893)

Note: FPI & DII Figures are provisional

## FII ACTIVITY IN DERIVATIVES SEGMENT (₹ in Crs)

FII	Buy	Sell	Net
Index Futures	2957.12	2320.87	636
<b>Index Options</b>	1066829.17	1065094.87	1734
Stock Futures	12281.89	10884.48	1397
Stock Options	15679.40	15830.08	(151)

#### **PUT-CALL RATIO**

Index	Current	Previous
NIFTY	1.18	1.04
BANK NIFTY	0.76	0.81

#### **DOLLAR INDEX**

Dollar Index	Current	Previous	% Change
DXY	102.34	102.04	0.30

#### **10-YEARS G-SEC YIELD**

Country	Current	Previous	% Change
INDIA	7.199	7.193	80.0
USA	4.099	4.048	1.26

# KEY COMMODITIES TRACKER (in \$)

Commodity	Current	Change Points	% Change
Gold	1934.82	-7.37	-0.38
Silver	23.40	-0.12	-0.52
Crude-Oil	82.06	-0.76	-0.92
Brent-Crude	85.50	-0.75	-0.87

# CURRENCY FUTURES & INDEX TRENDS TRACKER



#### **CURRENCY FUTURES**

Expiry	Close	<b>Change Points</b>	% Change
29 AUG-23 USD-INR	82.79	-0.10	-0.12
29 AUG-23 EUR-INR	90.98	0.19	0.21
29 AUG-23 GBP-INR	105.44	0.16	0.15
29 AUG-23 JPY- INR	58.39	0.09	0.15

#### INDICES - SUPPORT-RESISTANCE-PIVOT LEVELS

Index	Close	<b>S2</b>	<b>S</b> 1	Pivot	R1	R2
NIFTY	19597	19485	19541	19581	19637	19677
SENSEX	65953	65604	65779	65923	66098	66243
NIFTY FUTURES	19661	19534	19597	19641	19704	19748
BANK NIFTY	44838	44637	44737	44874	44975	45112
CNX IT	30779	30322	30551	30680	30908	31038
CNX MIDCAP	37824	37531	37677	37763	37909	37995
CNX SMALLCAP	11724	11656	11690	11744	11778	11832
INDIA VIX	11.10	9.95	10.53	10.97	11.55	11.99

#### **INDEX TREND ANALYSIS**

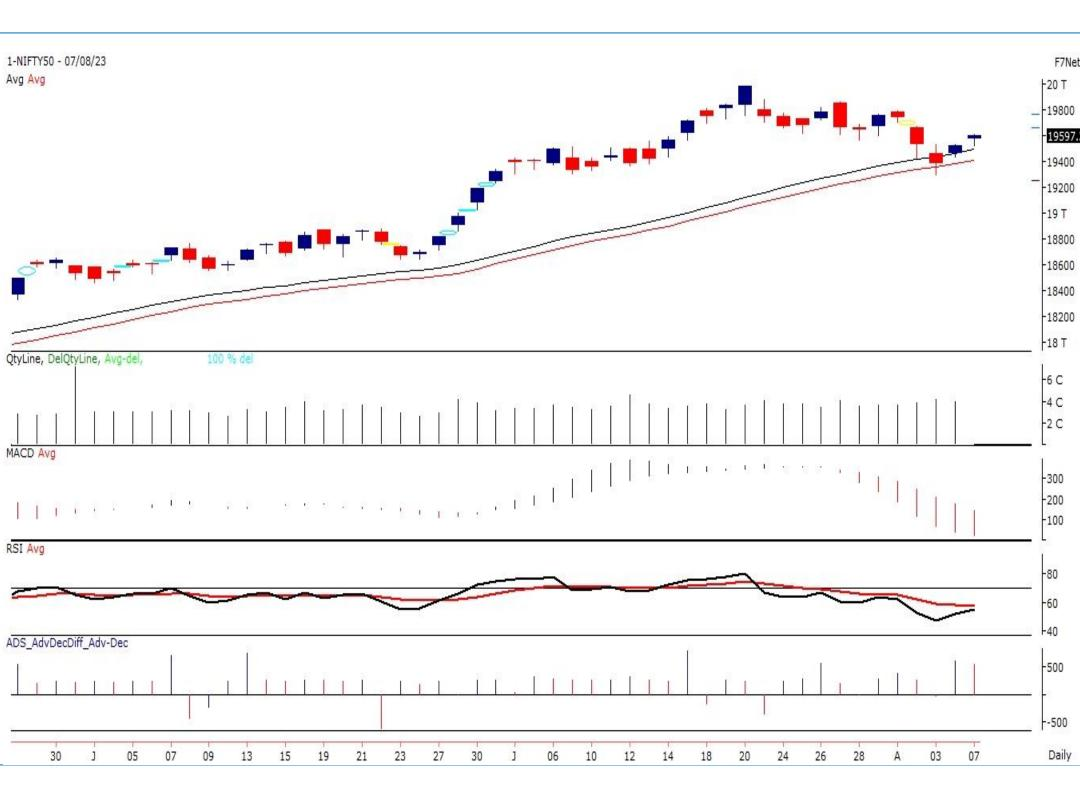
Index	Daily	Weekly	Monthly
NIFTY	Buy	Buy	Buy
SENSEX	Buy	Buy	Buy
NIFTY FUTURES	Buy	Buy	Buy
BANK NIFTY	NEUTRAL	NEUTRAL	Buy
CNX IT	Buy	Buy	Buy
CNX MIDCAP	Buy	Buy	Buy
CNX SMALLCAP	Buy	Buy	Buy
INDIA VIX	NEUTRAL	Sell	Sell

# **SECURITIES BAN IN F&O TRADES FOR 08-08-2022**

BALRAMCHIN, GNFC, HINDCOPPER, IBULHSGFIN, INDIACEM, PEL



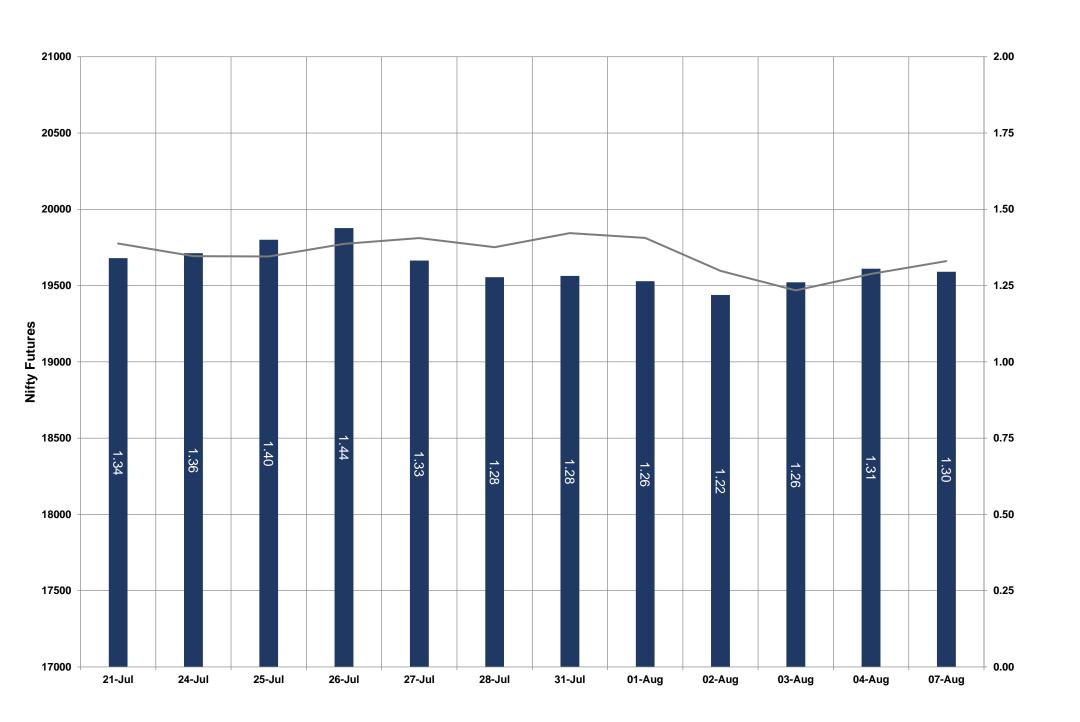
#### **NIFTY**

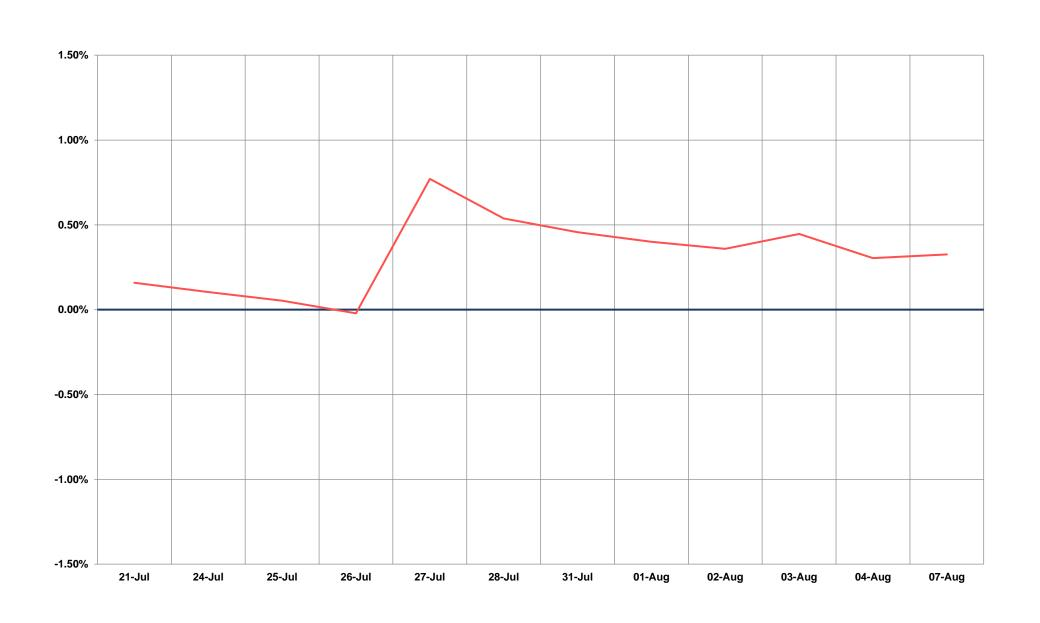


- Nifty Cash = 19597.30 (0.41%)
- Resistance levels = **19650** and **19720**
- Support levels = 19420 and 19300



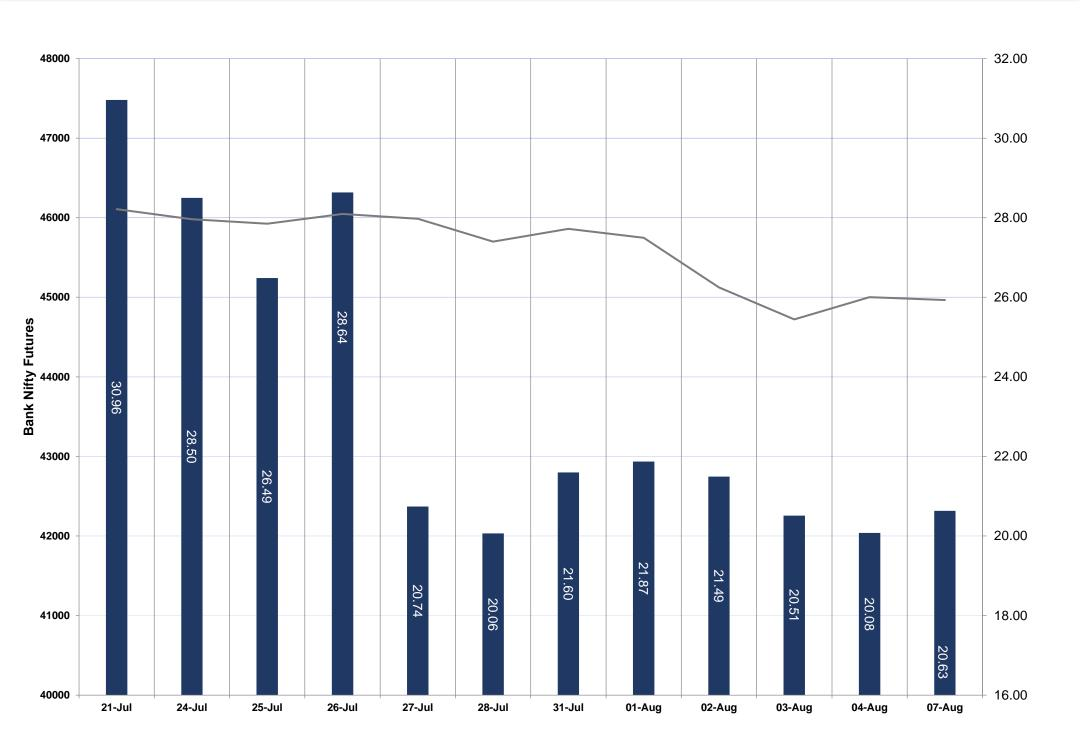
#### **NIFTY FUTURES**

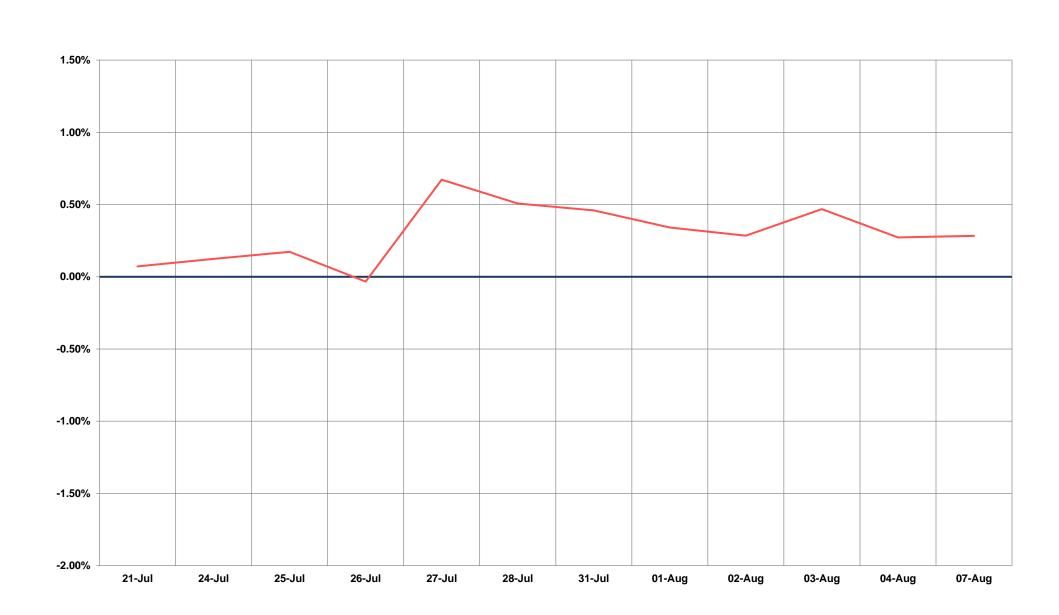






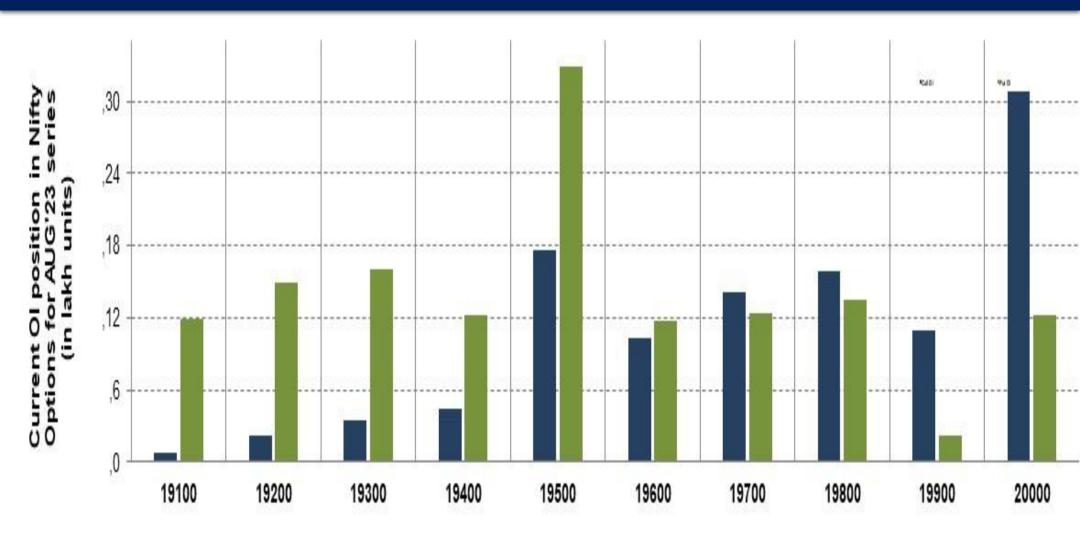
## **BANK NIFTY FUTURES**

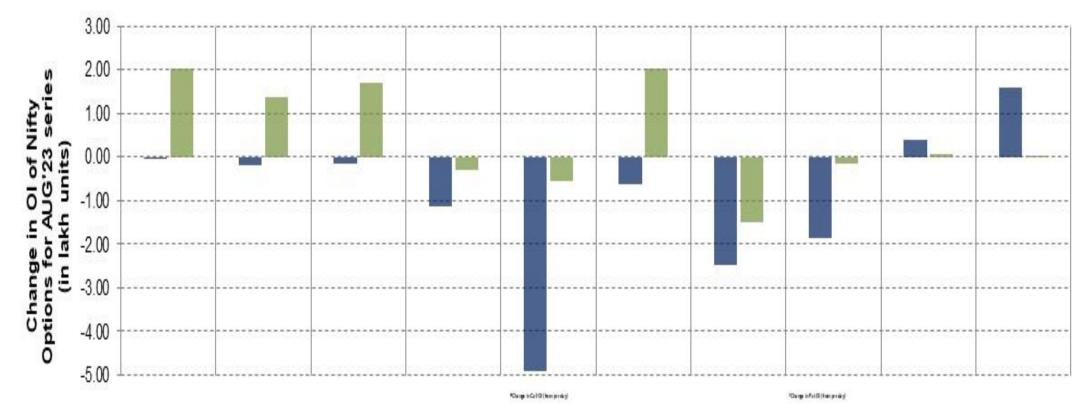






#### **NIFTY OPTIONS**





- Most Active Nifty Call with a reduction of 0.49 million in Open Interests is Strike Price of 19500
- Most Active Nifty Put with an addition of 0.20 millions in Open Interests is Strike Price of 19600
- Maximum Open Interest an outstanding was 3.08 millions for Calls at Strike Price of 20000
- Maximum Open Interest an outstanding was 3.29 millions for puts at Strike Price of 19500

# **Disclaimer**



The Information provided by SMS or in newsletter or in any document has been prepared by Shah Investor's Home Ltd (SIHL). The Information provided by SMS or in newsletter does not constitute an offer or solicitation for the purchase or sale of any financial instrument or as an official confirmation of any transaction. The information contained herein is from publicly available data or other sources believed to be reliable, but we do not represent that it is accurate or complete and it should not be relied on as such. SIHL or any of its affiliates/ group companies shall not be in any way responsible for any loss or damage that may arise to any person from any error in the information contained in this report or SMS. This Information provided by SMS, reports or in newsletter is provided for assistance only and is not intended to be and must not alone be taken as the basis for an investment decision. The user assumes the entire risk of any use made of this information. Each recipient of this Information provided by SMS, report or in newsletter should make such investigation as it deems necessary to arrive at an independent evaluation of an investment in the securities of companies referred to in this information provided by SMS, report or in newsletter (including the merits and risks involved), and should consult his own advisors to determine the merits and risks of such investment. The investment discussed or views expressed may not be suitable for all investors. This information is strictly confidential and is being furnished to you solely for your information.

The information should not be reproduced or redistributed or passed on directly or indirectly in any form to any other person or published, copied, in whole or in part, for any purpose. The information provided by report or SMS is not directed or intended for distribution to, or use by, any person or entity who is a citizen or resident of or located in any locality, state, country or other jurisdiction, where such distribution, publication, availability or use would be contrary to law, regulation or which would subject SIHL and affiliates/ group companies to any registration or licensing requirements within such jurisdiction. The distribution of this Information provided by SMS or in newsletter in certain jurisdictions may be restricted by law, and persons in whose possession this Information provided by SMS or in newsletter comes, should inform themselves about and observe, any such restrictions. The information given or Information provided by SMS, report or in newsletter is as of the date of the issue date of report or the date on which SMS provided and there can be no assurance that future results or events will be consistent with this information. This information is subject to change without any prior notice. SIHL reserves the right to make modifications and alterations to this statement as may be required from time to time. However, SIHL is under no obligation to update or keep the information current.

Nevertheless, SIHL is committed to providing independent and transparent recommendation to its client and would be happy to provide any information in response to specific client queries. Neither SIHL nor any of its affiliates, group companies, directors, employees, agents or representatives shall be liable for any damages whether direct, indirect, special or consequential including lost revenue or lost profits that may arise from or in connection with the use of the information. Past performance is not necessarily a guide to future performance. The disclosures of interest statements incorporated in the Information provided by SMS, report or in newsletter are provided solely to enhance the transparency and should not be treated as endorsement of the views expressed in the report. The analyst for this report certifies that all of the views expressed in this report accurately reflect his or her personal views about the subject company or companies and its or their securities, and no part of his or her compensation was, is or will be, directly or indirectly related to specific recommendations or views expressed in this report.